


Skyward New Student Online Enrollment



Welcome to Seminole County's New Student Online Enrollment quick start guide. Follow the steps below to begin the process of enrolling a new student in Seminole County Public Schools.

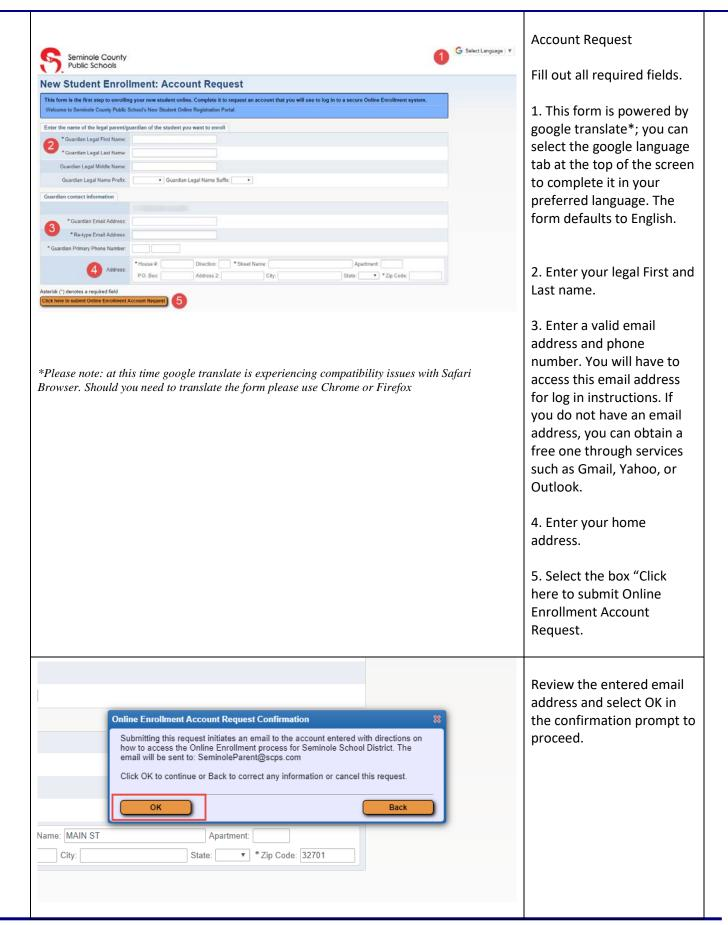


Navigate to www.scps.us


On the home screen click on *Enroll My Child*

Complete steps 1 & 2 on the District web site to find your zoned school and gather the necessary documents. Proceed to step 3. If your school is on the list of Pilot schools click on the hyperlink to navigate to the Online Enrollment Account Request page.

S



2 Revised April 3, 2019

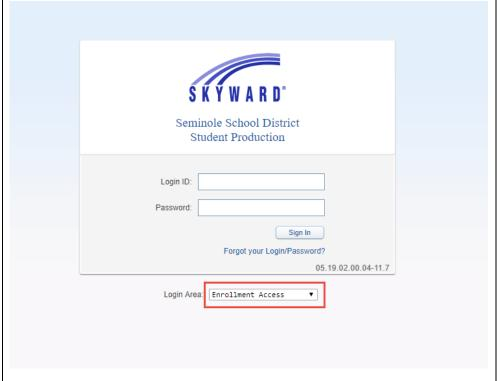


Next check the inbox of the email address you provided in the account request screen.

Look for a message from Skyward.

This email will provide you with your log in and password.

Select the hyperlink in the body of the email to go to the Online Enrollment log in screen.



The hyperlink will direct you to the log in screen.

Enter your Login ID and password provided in the email.

Please note: the login area Enrollment Access must be selected to complete an application.

Revised April 3, 2019